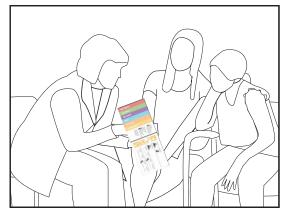

## The goal of using the cards is to facilitate a conversation.

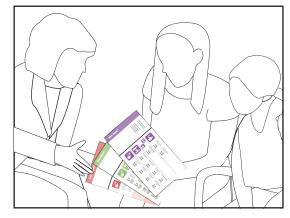
1. Sit in close proximity to the parent and patient.



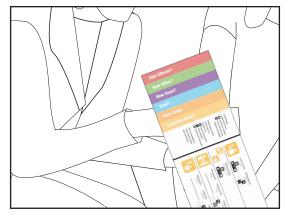
4. Allow them to read the card.



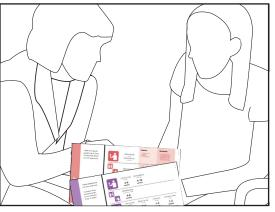
7. Select medicine that fits patient & family needs.



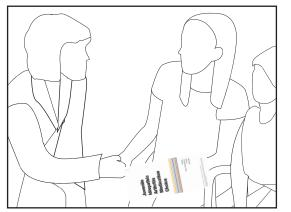
2. Show them the topics on each card.



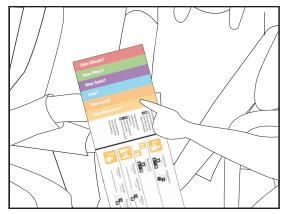
5. Explain what the information means.



8. Give pamphlet for home reference & conclude visit.



## 3. Let them choose a card to discuss.



6. Allow them to review all the cards & help select topics important to the family.



## Juvenile Idiopathic Arthritis Medication Choice Cards

A guide to using the cards with your parents and patients.

For questions on use of the cards, please contact: The Pediatric Rheumatology Care and Outcomes Improvement Network (http://pr-coin.org) at: PR-COIN@cchmc.org Attention: Shared Decision Making